

Delta PQC Series Power Quality Solution

Active Power Filter (APF)
Static VAR Generator (SVG)



About Delta Group

Leading expert in power management and thermal management solutions

Delta, founded in 1971, is a global leader in switching power supplies and thermal management products with a thriving portfolio of smart energy-saving systems and solutions in the fields of industrial automation, building automation, telecom power, data center infrastructure, EV charging, renewable energy, energy storage and display, to nurture the development of smart manufacturing and sustainable cities. As a world-class corporate citizen guided by its mission statement, "To provide innovative, clean and energy-efficient solutions for a better tomorrow," Delta leverages its core competence in high-efficiency power electronics and its CSR-embedded business model to address key environmental issues, such as climate change. Delta serves customers through its sales offices, R&D centers and manufacturing facilities spread over close to 200 locations across 5 continents.

Delta's Manufacturing

The Delta Group's operations are global in scale with 48 manufacturing facilities in Taiwan, China, Thailand, India, Mexico, Brazil and Slovakia. We also have 72 R&D centers across the globe and 158 sales offices on all 5 continents.



Delta's Green Business

Delta was nominated as one of the "Global Top 100 Low-Carbon Emission Enterprises" by the CNBC European Business Magazine.

Delta has won the "Corporate Social Responsibility Award and Honorary Award" from Global Views Magazine for four consecutive years.

Delta has won the "Corporate Citizenship Award" from Common Wealth Magazine for three consecutive years.

Delta Group's mission statement, "To provide innovative, clean and energy-efficient solutions for a better tomorrow", focuses on social responsibility and represents Delta's confidence in putting advanced technology into practice on behalf of sustainability.

Delta Group's president has said, "If Delta's power efficiency is improved by just 1%, there can be fewer power plants in the world."

Delta's Technology

Global Top 500 in Research and Development

Investing 5% of its annual operating revenues in R&D, Delta Group ranked No. 431 in a world ranking by the Department of Trade and Industry, United Kingdom.

The IEEE selects the three best theses every year to honor outstanding contributions to the academic fields of electrical and electronics engineering.

In September 2009, Delta's thesis "Performance Evaluation of Bridgeless PFC Boost Rectifiers" stood out from 313 other theses and won the best thesis award issued by Prof. Deepak Divan, the IEEE Chairman, who presented the best thesis award to Milan M. Jovanovi, the manager of Delta's R&D center in USA.





Power Quality and Harmonics

Power Quality Issues Overview

Power quality determines the suitability of electric power for consumer devices. There are three main contributors to low voltage and poor power quality problems:

- Harmonic Pollution causes extra stress on a power supply system and reduces reliability.
- Reactive Power loads the power supply system unnecessarily.
- Load Imbalance increases neutral current and neutral to earth voltage.

Harmonics

Normally, power system generators produce a clean sinusoidal voltage waveform at their terminals. However, a lot of modern electronic equipment such as VFDs, UPSs, LEDs, battery chargers, and other equipment powered by switched-mode power supply (SMPS) equipment, generates non-sinusoidal current injected into the power system, which causes electrical harmonic pollution.



Harmonics Standard

Based on "IEEE Recommended Practice and Requirements for Harmonic Control in Electrical Power Systems" (IEEE std 519-2014), the grid voltage distortion limits:

Bus Voltage V at PCC	Individual harmonics	Total harmonics distortion THD
V ≤ 1.0 kV	5.0%	8.0%
1kV < V ≤ 69 kV	3.0%	5.0%
69kV < V ≤ 161 kV	1.5%	2.5%
161 kV < V	1.0%	1.5%

Current Distortion Limits for Systems Rated 120V through 69kV

Maximum Harmonic Current Distortion in Percent of $\emph{\textbf{I}}_{\it L}$								
Individual Harmonic Order (Odd Harmonics)								
I_{SC}/I_L								
< 20*	4.0	2.0	1.5	0.6	0.3	5.0		
20 < 50	7.0	3.5	2.5	1.0	0.5	8.0		
50 < 100	10.0	1.5	0.7	12.0				
100 < 1000	12.0	5.5	5.0	2.0	1.0	15.0		
> 1000	15.0	7.0	6.0	2.5	1.4	20.0		
> 1000 15.0 7.0 6.0 2.5 1.4 20.0								

Even harmonics are limited to 25% of the odd harmonic limits above

Current distortion that results in a DC offset, such as half-wave converters, are not allowed.

* All power generation equipment is limited to these values of current distortion, regardless of actual $I_{SC}|I_{I}$.

whoro

 I_{SC} = maximum short-circuit current at PCC.

 I_{L} = maximum demand load current (fundamental frequency component) at the PCC under normal load operating conditions.

Reactive Power

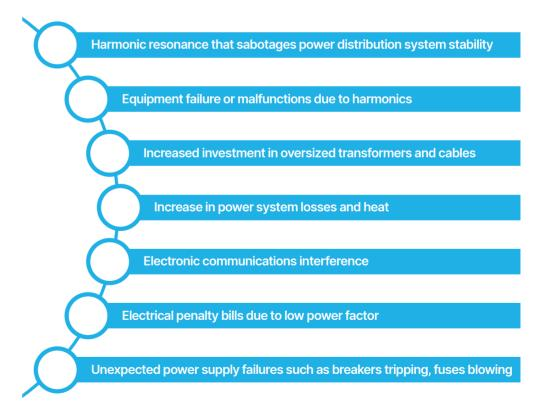
In most cases, reactive power is the power that magnetic equipment such as transformers, motors and relays, needs to produce magnetizing flux, which is inductive. In some cases, long distance power cables and some loads generate capacitive reactive power. Both inductive and capacitive reactive power will increase the apparent power (kVA), demanding larger transformers and cable size.

Load Imbalance

Every three-phase current can be divided into positive, negative and zero sequences. Negative and zero sequences cause load imbalance.

Power Quality Problems

Poor Power Quality can be described as any event related to the electrical network that ultimately results in a financial loss. Possible consequences of poor Power Quality include:






Delta Power Quality Solution Evolution

Delta PQC series power quality solution consists of the Active Power Filter (APF) and Static VAR Generator (SVG). Both provide an active compensation solution based on power electronics technology.

Compared with conventional passive compensation solutions such as capacitor banks, an active compensation solution improves the reliability and quality of the power distribution system.



Comparison between Capacitor Bank, SVG and APF

Item	Capacitor Bank	SVG	APF
Harmonic Filtering	Unavailable	Eliminate 2 nd ~25 th harmonics (selectable) with limited capacity	Eliminate 2 nd ~50 th harmonics (selectable)
Reactive Power Compensation	Discretely compensate inductive reactive power only	Steplessly compensate both inductive and capacitive reactive power	Steplessly compensate both inductive and capacitive reactive power
Imbalance Correction	Unavailable	Available	Available
Response Speed	slow, can't track dynamic reactive power (20 ms~5 s)	fast, can track dynamic reactive power (< 0.1 ms)	fast, can track dynamic harmonic & reactive loads (< 0.1 ms)
Harmonic Resonance Problem	Potential resonance between capacitor and transformer sabotages power system stability.	Active compensation technology avoids harmonic resonance from the principle.	Active compensation technology avoids harmonic resonance from the principle.
Output Ability	Actual output capacity is less than the rated capacity.	Actual output capacity is the same as rated capacity.	Actual output capacity is the same as rated capacity.

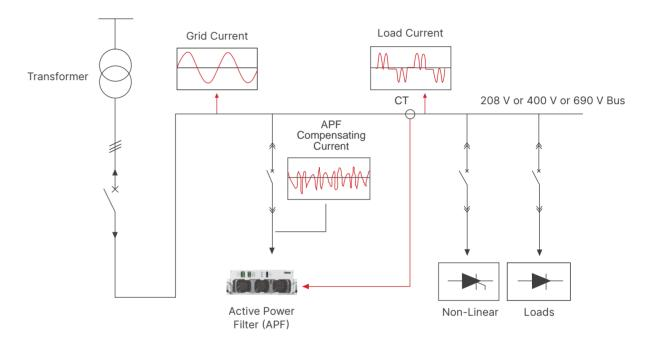
Delta PQC Series Active Power Filter (APF)

APF Principle

Delta's PQC Series APF is connected in parallel with non-linear loads, and uses one set of current transformers (CT) to detect the load current. It calculates each order harmonic current by FFT algorithms in its DSP microchips, and then generates a compensating current with the same amplitude but opposite phase angles to the detected harmonic current, which cancels out the original load harmonics.

The PQC series APF not only eliminates harmonic current from the load side, but it also mitigates harmonic voltage caused by harmonic currents. The APF system can also improve power factor (PF) and correct load imbalances in the power system.

Note: CT is a critical part of the APF system, and it can be purchased by users themselves, following Delta's suggestions on CT specification.



APF Structure

Delta PQC Series APF has a modular design, which adopted 3-level inverter topology with 3 pcs modular IGBT and DC capacitor components, and the Delta Active Power Filter system consists of one or several APF modules and a 7" or 10" HMI display.

Each APF module is an independent harmonic filtering system, and users can change the harmonic filtering system rating by adding or removing APF modules.

According to the mounting type, Delta PQC series APF can be divided into Modular APF (rack mounting) and wall-mounted APF.



APF Module and Cabinet Solutions

According to cable terminal type, a modular APF can be divided into two types:

- Drawer type modular APF (adding pluggable accessories on power cable terminals)
- Mixed fixed type modular APF(Power cables are fixed from rear side, Signal cables are fixed from front side.)

HMI has two types:

• 7" HMI • 10" HMI

APF modules and HMI panel can be embedded in Delta's standard APF cabinet or a customized cabinet. There are breakers, cable terminals and Surge Protection Device (SPD) in the APF cabinet. Delta can supply IP30, IP42, IP54 or customized solutions.







Mixed fixed APF module

7" HMI





APF cabinet

Drawer type APF module

10" HMI

Wall-mounted APF Solutions

Delta's Wall-mounted APF can be installed on a wall, which is suitable for low rating applications, and wall-mounted type HMI can be installed on the wall-mounted APF module, along with a mounting bracket to provide support and protection. Delta can supply IP30, IP42, IP54 or customized solutions.







Combined wall-mounted IP30 APF system

IIntegrated wall-mounted IP30 APF system


Wall-mounted IP54 APF system

APF Compensation Performance

Delta's PQC Series APF can perfectly mitigate harmonic current, and suppress harmonic voltage caused by the harmonic current. When the APF capacity is sufficient and background harmonic voltage is low, the APF ensures excellent compensation performance at full load condition, as below.

- THDu (Total Harmonic Distortion of Voltage) < 3%
- THDi (Total Harmonic Distortion of Current) < 5%
- PF (Power Factor) ≥ 0.99 (improves both leading and lagging PF)
- Neutral Current Attenuation Ratio ($\frac{|N(Before)| |N(After)|}{|N(Before)|}$) > 95%

Delta's PQC Series APF Actual Compensation Performance



Application: Textile Industry

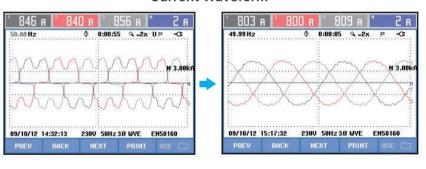
Non-linear Loads: Variable Frequency Drive (VFD).

Compensation Result: Current harmonic distortion (THDi) was reduced

from 32.5% to 2.9%.

Current waveform and spectrum are recorded by Fluke 435, as below.

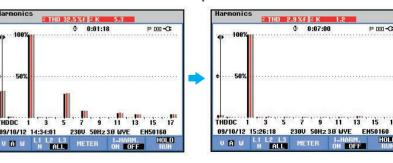
Current Waveform



BEFORE

AFTER

Current Spectrum



BEFORE

AFTER





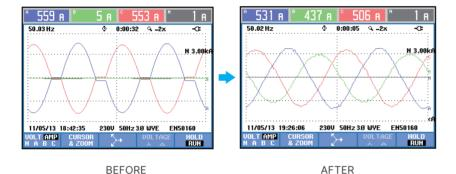
Application: Foundry Industry

Non-linear Loads: Electric Welder

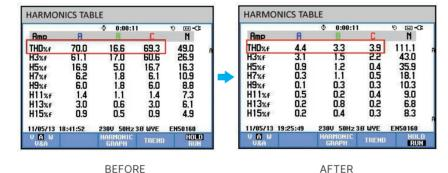
Compensation Result: Current harmonic distortion (THDi) was reduced from 70% to 4.4%, load imbalance was reduced from 102% to 6.1%.

Current waveform and spectrum are recorded by Fluke 435, as below.

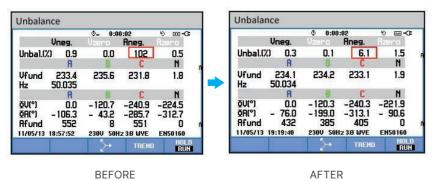
Current Waveform



Current Spectrum



Load Unbalance



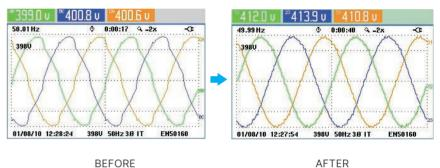
Application: Automobile Industry

Non-linear Loads: Thyristor driven heater

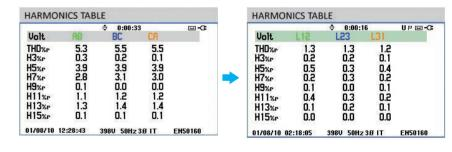
Compensation Result: Voltage harmonic distortion (THDu) was reduced from 5.5% to 1.3%.

Voltage waveform and spectrum are recorded by Fluke 435, as below.

Voltage Waveform



Voltage Spectrum

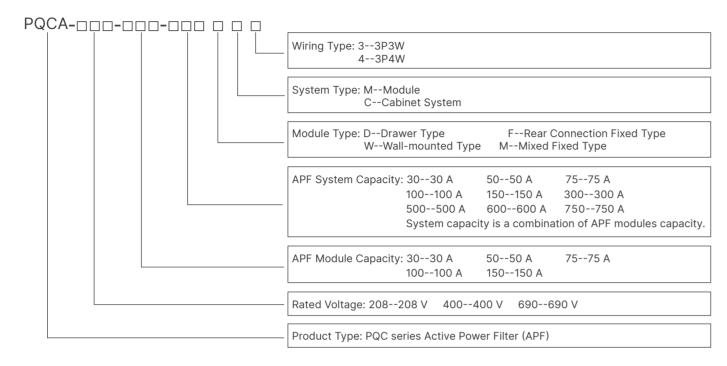


BEFORE AFTER



Delta PQC Series APF System Selection

PQC Series APF Naming Rule



Delta PQC Series APF Features

- Multifunctional: Harmonic, reactive power and imbalance compensation
- Harmonic Elimination Range: 2nd~50th order (Selectable)
- High harmonic filtering rate: Up to 98%
- Excellent reactive compensation: High speed, Precise (-0.99 ≤ PF ≤ 0.99), Step-less, Bi-directional (capacitive and inductance) compensation
- Excellent imbalance correction: Both negative and zero sequence, mitigates neutral current
- Wide input voltage & frequency range, adapts to tough electrical environments
- Low thermal loss and high efficiency
- High stability: Infinite impedance to grid, avoids harmonic resonance problems
- Flexible application: Modular design, embedded in standard or customized cabinet
- Easy installation and maintenance: Plug-in installation for APF module replacement and expansion
- Wide capacity range: 30~750 A for a single cabinet, up 10 cabinets in parallel
- Environmental adaptability: -10~55°C ambient temperature, compatible with diesel generator
- Complete protection: Grid Over/Under voltage, APF over current, over temperature, and more. All faults are recorded in the event log, which is convenient for failure analysis
- Waveform display function on HMI: Display waveform of input Voltage, Grid current, Load current and APF current
- Display Harmonic current Histogram on HMI: Grid harmonic current and load harmonic current
- CTs' reversal auto correction can be setted on HMI, support grid side or load side current detection

PQC Series APF Model

	APF System Type	Structure	Model Name	Rated Voltage	APF Capacity	Dimension (W×D×H)	Weight
			PQCA-208-50-50WC3(4)	208 V	50 A	580 x 265 x 1151 mm	65 kg
			PQCA-208-75-75WC3(4)	208 V	75 A	580 x 265 x 1151 mm	65 kg
			PQCA-208-100-100WC3(4)	208 V	100 A	580 x 265 x 1151 mm	80 kg
		Wall-mounted	PQCA-208-150-150WC3(4)	208 V	150 A	580 x 265 x 1151 mm	80 kg
			PQCA-400-30-30WC3(4)	400 V	30 A	580 x 265 x 1151 mm	65 kg
		(Integrated solution)	PQCA-400-50-50WC3(4)	400 V	50 A	580 x 265 x 1151 mm	65 kg
			PQCA-400-75-75WC3(4)	400 V	75 A	580 x 265 x 1151 mm	65 kg
			PQCA-400-100-100WC3(4)	400 V	100 A	580 x 265 x 1151 mm	80 kg
			PQCA-400-150-150WC3(4)	400 V	150 A	580 x 265 x 1151 mm	80 kg
			PQCA-208-50-50DM3(4)	208 V	50 A	484×681×190 mm	35 kg
			PQCA-208-75-75DM3(4)	208 V	75 A	484×681×190 mm	36 kg
			PQCA-208-100-100DM3(4)	208 V	100 A	484×771×190 mm	48 kg
		Drower Type	PQCA-208-150-150DM3(4)	208 V	150 A	484×771×190 mm	49 kg
1	ndependent Module	Drawer Type Modular	PQCA-400-30-30DM3(4)	400 V	30 A	484×681×190 mm	34 kg
	System	iviodulai	PQCA-400-50-50DM3(4)	400 V	50 A	484×681×190 mm	35 kg
			PQCA-400-75-75DM3(4)	400 V	75 A	484×681×190 mm	36 kg
			PQCA-400-100-100DM3(4)	400 V	100 A	484×771×190 mm	48 kg
			PQCA-400-150-150DM3(4)	400 V	150 A	484×771×190 mm	49 kg
			PQCA-208-50-50MM3(4)	208 V	50 A	484×641.5×190 mm	34 kg
			PQCA-208-75-75MM3(4)	208 V	75 A	484×641.5×190 mm	35 kg
			PQCA-208-100-100MM3(4)	208 V	100 A	484×731.5×190 mm	47 kg
		Miyad Fiyad Typa	PQCA-208-150-150MM3(4)	208 V	150 A	484×731.5×190 mm	48 kg
		Mixed Fixed Type Modular	PQCA-400-30-30MM3(4)	400 V	30 A	484×641.5×190 mm	33 kg
		Iviodulai	PQCA-400-50-50MM3(4)	400 V	50 A	484×641.5×190 mm	34 kg
			PQCA-400-75-75MM3(4)	400 V	75 A	484×641.5×190 mm	35 kg
			PQCA-400-100-100MM3(4)	400 V	100 A	484×731.5×190 mm	47 kg
			PQCA-400-150-150MM3(4)	400 V	150 A	484×731.5×190 mm	48 kg
		Fixed Type Modular	PQCA-690-100-100FM3	690 V	100 A	605×761×270 mm	78 kg
			PQCA-208-150-300DC3(4)	208 V	300 A	800×1000×2000 mm	350 kg
			PQCA-208-150-450DC3(4)	208 V	450 A	800×1000×2000 mm	415 kg
		Drawer Type	PQCA-208-150-600DC3(4)	208 V	600 A	800×1000×2000 mm	485 kg
		Cabinet	PQCA-400-150-300DC3(4)	400 V	300 A	800×1000×2000 mm	350 kg
			PQCA-400-100/150-500DC3(4)	400 V	500 A	800×1000×2000 mm	470 kg
			PQCA-400-150-600DC3(4)	400 V	600 A	800×1000×2000 mm	485 kg
			PQCA-208-150-300MC3(4)	208 V	300 A	800×1000×2000 mm	345 kg
			PQCA-208-150-450MC3(4)	208 V	450 A	800×1000×2000 mm	410 kg
			PQCA-208-150-600MC3(4)	208 V	600 A	800×1000×2000 mm	480 kg
			PQCA-400-100-100MC3(4)	400 V	100 A	800×1000×2000 mm	275 kg
			PQCA-400-50/75-125MC3(4)	400 V	125 A	800×1000×2000 mm	300 kg
			PQCA-400-75-150MC3(4)	400 V	150 A	800×1000×2000 mm	280 kg
			PQCA-400-150-150MC3(4)	400 V	150 A	800×1000×2000 mm	280 kg
	Cabinet System		PQCA-400-100-200MC3(4)	400 V	200 A	800×1000×2000 mm	330 kg
	(Multiple Modules)	Mixed Fixed Type	PQCA-400-100/150-250MC3(4)	400 V	250 A	800×1000×2000 mm	340 kg
		Cabinet	PQCA-400-150-300MC3(4)	400 V	300 A	800×1000×2000 mm	345 kg
		Cabine	PQCA-400-100/150-350MC3(4)	400 V	350 A	800×1000×2000 mm	400 kg
			PQCA-400-100/150-400MC3(4)	400 V	400 A	800×1000×2000 mm	405 kg
			PQCA-400-150-450MC3(4)	400 V	450 A	800×1000×2000 mm	410 kg
			PQCA-400-100/150-500MC3(4)	400 V	500 A	800×1000×2000 mm	465 kg
			PQCA-400-100/150-550MC3(4)	400 V	550 A	800×1000×2000 mm	470 kg
			PQCA-400-150-600MC3(4)	400 V	600 A	800×1000×2000 mm	500 kg
			PQCA-400-100/150-650MC3(4)	400 V	650 A	800×1000×2000 mm	530 kg
			PQCA-400-100/150-700MC3(4)	400 V	700 A	800×1000×2000 mm	535 kg
			PQCA-400-150-750MC3(4)	400 V	750 A	800×1000×2000 mm	545 kg
			PQCA-690-100-300FC3	690 V	300 A	800×1000×2000 mm	460 kg
		Fixed Type Cabinet	PQCA-690-100-400FC3	690 V	400 A	800×1000×2000 mm	540 kg
			PQCA-690-100-500FC3	690 V	500 A	800×1000×2000 mm	620 kg

Note:

- 1. Above cabinet system doesn't include all configurations, suggest to use bigger capacity modules when do configuration.
- 2. One HMI can connect maximum 8 pcs power modules, no matter different capacity APF modules or APF + SVG modules.
- 3. If adopt different configuraitons not including in above configuration, the model name will be changed accordingly.
- 4. Please consult Delta personnel if there is any question.



Delta PQC Series APF Technical Specification

	Rated Voltage	AC 208 V		AC 40	AC 690 V				
	Input Voltage Range	AC 166~250 V	AC 166~250 V	AC 228~456 V	AC 228~480 V	AC 384~880 V			
	Electric Connection	3P4W	3P3W	3P4W	3P3W	3P3W			
	Rated Current per Module	50 A 75 A	100 A 150 A	30 A 50 A 75 A	100 A 150 A	100 A			
	Rated Current per Cabinet		750 A ombination)	30~75 (Module con		100~500 A (Module combination)			
	Rated Frequency			50(60) Hz ± 10	%				
	Input Voltage THD Range		≤ 15%						
	Redundancy		Each mod	dule is an independen	t filtering system				
	Harmonic Elimination Range			2 nd ~50 th order (Sele	ctable)				
Electrical	Harmonic Filtering Degree		0~100% pro	grammable per harmo	nic in Ampere valu	е			
Specification	Harmonic Filtering Performance			cs at rated load, THD ckground THDv shall be les		•			
	Reactive Power Compensation Capability		Both inc	luctive and capacitive	reactive power				
	Reactive Power Compensation Performance	Co	osφ ≥ 0.99 after	compensation (If the	APF capacity is suf	ficient)			
	Imbalance Correction Capability		Miti	gate negative and zer	o sequence				
	Full Response Time			< 10 ms					
	Instant Response Time	< 100 us							
	Thermal Loss	≤ 5% of APF rated capacity ≤ 3% of APF rated capacity							
	Output Current Limitation	Automatic (100% rated capacity)							
	Parallel Expansion (System)	Up to 10 Racks (7 modules per cabinet)							
	MTBF			> 100,000 hour	S				
	Control Frequency			30 kHz					
	Controller	DSP + FPGA							
Comtual	CT Position	Grid side or Load side							
Control Technology	Waveform Display	Input Voltage waveform, Grid current waveform, Load current waveform and APF current waveform							
	Harmonic Current Histogram Display	Grid harmonic current and load harmonic current							
	Communication		Modbus R	TU (RS-485), Modbus	TCP/IP (Ethernet)				
	IP Grade of Cabinet		IP20	, IP30, IP54, IP55 or ci	ustomization				
	Cooling Method			Intelligent forced air	cooling				
Physical	Noise Level		< 65 dB(A) @ 1 m (Module)		< 70 dB(A) @ 1 m (Module)			
Specification	Dust Filter	Optional							
	Dimension			Refer to APF model	table				
	Weight	Refer to APF model table							
	Ambient Temperature			-10~55°C					
Environmental Requirement	Relative Humidity	0~95% (No condensation)							
	Altitude	≤ 1	000 m (Rated ca	apacity), 1000~3000 r	m (De-rating 1% per	100 m)			

13

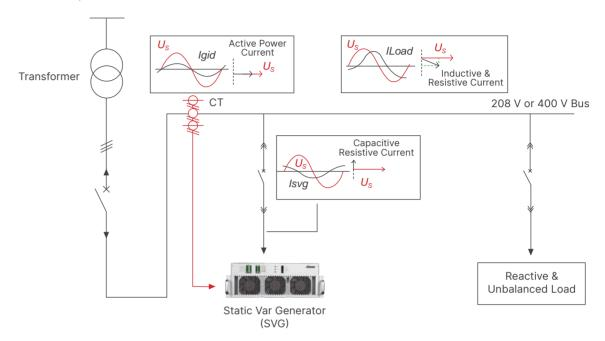
Delta PQC series Static Var Generator (SVG)

SVG Principle

The principle of the SVG is very similar to that of Active Power Filter, as demonstrated in the picture below. When the load is generating inductive or capacitive current, it makes load current lagging or leading the voltage. SVG detects the phase angle difference and generates leading or lagging current into the grid, making the phase angle of current almost the same as that of voltage on the transformer side, which means fundamental power factor is unit.

Delta's PQC series SVG is also capable of correcting load imbalance and compensating part of harmonic currents.

Note: CT is a critical part of the SVG system, and it can be purchased by users themselves, following Delta's suggestions on CT specification.



SVG Operating Mode	Waveform and Vector	Remark
No Load Mode	SVG Outputs on Current U ₁ U ₂ U ₃ U ₄ U ₄ U ₅ U ₇ U ₈ U ₁ U ₁ U ₁ U ₂ U ₃ U ₄ U ₈ U ₁ U ₈ U ₁ U ₁ U ₂ U ₃ U ₄ U ₈ U ₈ U ₈ U ₈ U ₉	UI = Us, Isvg = 0, SVG outputs no reactive current.
Capacitive Mode	Leading Current U _s jxlsvg U _s jxlsvg U _s jxlsvg	UI > Us, Isvg is leading the voltage, and its amplitude is continuously adjustable.
Inductive Mode	Lagging Current Us Us Us Us Us Isvg Us Isvg Isvg Isvg	UI < Us, Isvg is lagging the voltage, and its amplitude is continuously adjustable.



SVG Structure

Delta PQC Series SVG has a modular design, which adopted 3-level inverter topology with 3pcs modular IGBT and DC capacitor components, and the Delta SVG system consists of one or several SVG modules and a HMI display.

SVG's HMI can be shared with Delta APF modules. Each SVG module is an independent reactive power compensation system, and users can change the SVG rating by adding or removing SVG modules.

SVG Module and Cabinet Solutions

According to cable terminal type, a modular SVG can be divided into two types:

- Drawer type modular SVG (adding pluggable accessories on power cable terminals)
- Mixed fixed type modular SVG(Power cables are fixed from rear side, Signal cables are fixed from front side.)

HMI has two types:

● 7" HMI ● 10" HMI

SVG modules and HMI panel can be embedded in Delta's standard SVG cabinet or a customized cabinet. There are breakers, cable terminals and Surge Protection Device (SPD) in the SVG cabinet. Delta can supply IP30, IP42, IP54 or customized solutions.



Mixed fixed SVG module



SVG cabinet

Drawer type SVG module

Wall-mounted SVG

Delta's Wall-mounted SVG can be installed on a wall, which is suitable for low rating applications, and wall-mounted type HMI can be installed on the wall-mounted SVG module, along with a mounting bracket to provide support and protection. Delta can supply IP30, IP42, IP54 or customized solutions.







Combined wall-mounted IP30 SVG system

Integrated wall-mounted IP30 SVG system

Wall-mounted IP54 SVG system


SVG Compensation Performance

Delta's PQC Series SVG can rapidly and continuously compensate both inductive and capacitive reactive power correct load imbalance and compensate part of harmonic currents. With sufficient capacity, the SVG ensures excellent fundamental power factor improvement performance.

15

Fundamental Power Factor (Cosφ) ≥ 0.99 (improves both leading and lagging PF)

Delta's PQC Series SVG Actual Compensation Performance



Application: Harbor


Loads: Inductive Motors.

Compensation Results: Fundamental Power Factor ($Cos\phi$) was improved from 0.82 to 0.99, current RMS value was reduced from 1335 A to 1116 A

(around 16%).

Power and Energy were recorded by Fluke 435, as below.

Power and Energy





BEFORE

AFTER

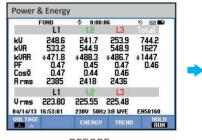
Application: Petrochemical Industry

Loads: Inductive Motors

Compensation Result: Fundamental Power Factor ($Cos\phi$) was improved from 0.44 to 0.98, current RMS value was reduced from 2436 A to 1289 A (around 47%).

Power and Energy were recorded by Fluke 435, as below.

Power and Energy





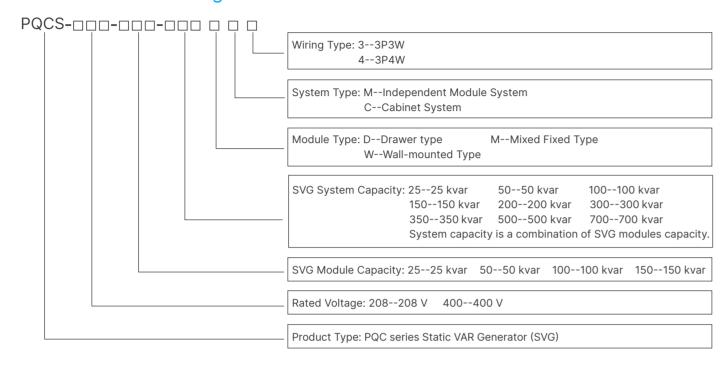
BEFORE

AFTER



Delta PQC Series SVG System Selection

PQC Series SVG Naming Rule



Delta PQC Series SVG Features

- Multifunctional: Reactive power, imbalance and part of Harmonic compensation
- Excellent reactive compensation: High speed, Precise (-0.99 \leq Cos ϕ \leq 0.99), Step-less, Bi-directional (capacitive and inductance) compensation
- Excellent imbalance correction: Both negative and zero sequence, mitigates neutral current
- Harmonic Elimination Range: 2nd~25th order (Selectable)
- Harmonic current capacity: 20% of rated current, 100 kvar SVG can output 30A H2-H25 harmonic compensation current
- Wide input voltage & frequency range, adapts to tough electrical environment
- Low thermal loss and high efficiency
- High stability: Infinite impedance to grid, avoids harmonic resonance problem
- Flexible application: Modular design, embedded in standard or customized cabinet
- Easy installation and maintenance: Easy installation for SVG module replacement and expansion
- Wide capacity range: 25~750 kvar for a single cabinet, up to 10 cabinets in parallel
- Environmental adaptability: -10~55°C temperature, compatible with diesel generators
- Complete protection: Grid over/under voltage, SVG over current, over temperature, and others. All faults recorded in event log, convenient for failure analysis
- Waveform display function on HMI: Display waveform of input Voltage, Grid current, Load current and SVG current

17

- Display Harmonic current Histogram on HMI: Grid harmonic current and load harmonic current
- CTs' reversal auto correction can be setted on HMI, support grid side or load side current detection

PQC Series SVG Model

SVG System Type	Structure	Model Name	Rated Voltage	SVG Capacity	Dimension (W×D×H)	Weight
	Wall-mounted (Integrated solution)	PQCS-208-25-25WC3(4)	208 V	25 kVar	580 x 265 x 1151 mm	65 kg
		PQCS-208-50-50WC3(4)	208 V	50 kVar	580 x 265 x 1151 mm	80 kg
		PQCS-400-50-50WC3(4)	400 V	50 kVar	580 x 265 x 1151 mm	65 kg
		PQCS-400-100-100WC3(4)	400 V	100 kVar	580 x 265 x 1151 mm	80 kg
		PQCS-208-25-25DM3(4)	208 V	25 kVar	484×681×190 mm	35 kg
	Drawer Type	PQCS-208-50-50DM3(4)	208 V	50 kVar	484×771×190 mm	48 kg
Independent Module System	Modular	PQCS-400-50-50DM3(4)	400 V	50 kVar	484×681×190 mm	35 kg
o you con		PQCS-400-100-100DM3(4)	400 V	100 kVar	484×771×190 mm	48 kg
		PQCS-208-25-25MM3(4)	208 V	25 kVar	484×641.5×190 mm	34 kg
		PQCS-208-50-50MM3(4)	208 V	50 kVar	484×731.5×190 mm	47 kg
	Mixed Fixed Type Modular	PQCS-400-50-50MM3(4)	400 V	50 kVar	484×641.5×190 mm	34 kg
		PQCS-400-100-100MM3(4)	400 V	100 kVar	484×731.5×190 mm	47 kg
		PQCS-400-150-150MM3(4)	400 V	150 kVar	484×701.5×270 mm	62 kg
		PQCS-208-50-100DC3(4)	208 V	100 kVar	800×1000×2000 mm	335 kg
		PQCS-208-50-200DC3(4)	208 V	200 kVar	800×1000×2000 mm	455 kg
	Drawer Type Cabinet	PQCS-208-50-300DC3(4)	208 V	300 kVar	1000×1000×2000 mm	635 kg
		PQCS-400-100-300DC3(4)	400 V	300 kVar	800×1000×2000 mm	395 kg
		PQCS-400-100-500DC3(4)	400 V	500 kVar	800×1000×2000 mm	515 kg
		PQCS-400-100-700DC3(4)	400 V	700 kVar	1000×1000×2000 mm	695 kg
		PQCS-208-50-100MC3(4)	208 V	100 kVar	800×1000×2000 mm	330 kg
		PQCS-208-50-200MC3(4)	208 V	200 kVar	800×1000×2000 mm	375 kg
		PQCS-208-50-300MC3(4)	208 V	300 kVar	1000×1000×2000 mm	630 kg
		PQCS-400-100-100MC3(4)	400 V	100 kVar	800×1000×2000 mm	275 kg
Cabinat Cuatam		PQCS-400-150-150MC3(4)	400 V	150 kVar	800×1000×2000 mm	295 kg
Cabinet System (Multiple Modules)		PQCS-400-100-200MC3(4)	400 V	200 kVar	800×1000×2000 mm	330 kg
(Multiple Modules)		PQCS-400-100/150-250MC3(4)	400 V	250 kVar	800×1000×2000 mm	355 kg
		PQCS-400-150-300MC3(4)	400 V	300 kVar	800×1000×2000 mm	375 kg
	Mixed Fixed Type Cabinet	PQCS-400-100/150-350MC3(4)	400 V	350 kVar	800×1000×2000 mm	415 kg
		PQCS-400-100/150-400MC3(4)	400 V	400 kVar	800×1000×2000 mm	435 kg
		PQCS-400-150-450MC3(4)	400 V	450 kVar	800×1000×2000 mm	455 kg
		PQCS-400-100/150-500MC3(4)	400 V	500 kVar	800×1000×2000 mm	495 kg
		PQCS-400-100/150-550MC3(4)	400 V	550 kVar	800×1000×2000 mm	515 kg
		PQCS-400-150-600MC3(4)	400 V	600 kVar	800×1000×2000 mm	540 kg
		PQCS-400-100/150-650MC3(4)	400 V	650 kVar	1000×1000×2000 mm	635 kg
		PQCS-400-100/150-700MC3(4)	400 V	700 kVar	1000×1000×2000 mm	650 kg
		PQCS-400-150-750MC3(4)	400 V	750 kVar	1000×1000×2000 mm	680 kg

Note

- 1. Above cabinet system doesn't include all configurations, suggest to use bigger capacity modules when do configuration.
- 2. One HMI can connect maximum 8 pcs power modules, no matter different capacity SVG modules or SVG + APF modules.
- 3. If adopt different configurations not including in above configuration, the model name will be changed accordingly.
- 4. Please consult Delta personnel if there is any question.



Delta PQC Series SVG Technical Specification

	Rated Voltage	AC 2	08 V	AC 400 V		
	Input Voltage Range	AC 166~250 V	AC 166~250 V	AC 228~456 V	AC 228~480 V	
	Electric Connection	3P4W	3P3W	3P4W	3P3W	
	Rated Capacity per Module	25 kvar	/ 50 kvar	50 kvar / 100	kvar / 150 kvar	
	Rated Current per Cabinet	25~350 kvar (Mo	dule combination)	50~750 kvar (Mo	dule combination)	
	Rated Frequency	50(60) Hz ± 10%				
	Input Voltage THD Range	≤ 15%				
	Redundancy	Each module is an independent reactive compensation system			ation system	
et et i	Reactive Power Compensation Capability	Bot	th inductive and cap	pacitive reactive po	wer	
Electrical Specification	Reactive Power Compensation Performance	Cosφ ≥ 0.99 a	after compensation	(If the SVG capacit	y is sufficient)	
	Imbalance Correction Capability		Mitigate negative a	and zero sequence		
	Harmonic Elimination Range		2 nd ~25 th orde	r (Selectable)		
	Harmonic Current Capacity		20% of rat	ed current		
	Full Response Time		< 10) ms		
	Instant Response Time		< 10	0 us		
	Thermal Loss	≤ 5% of SVG rated capacity ≤ 3% of SVG rated capa			rated capacity	
	Output Current Limitation	Automatic (100% rated capacity)				
	Parallel Expansion (System)	Up to 10 Racks (7 modules per cabinet)				
	MTBF	> 100,000 hours				
	Control Frequency		30	kHz		
	Controller		DSP +	FPGA		
Control	CT Position	Grid side or Load side				
Technology	Waveform Display	Input Voltage waveform, Grid current waveform, Load current wavefor SVG current waveform		rrent waveform and		
	Harmonic Current Histogram Display	Grid	harmonic current ar	nd load harmonic cu	urrent	
	Communication	Modb	Modbus RTU (RS-485), Modbus TCP/IP (Ethernet)			
	IP Grade of Cabinet		IP20, IP30, IP54, IP5	55 or customization	1	
	Cooling Method		Intelligent for	ced air cooling		
Physical	Noise Level	< 65 dB(A) @ 1 m (Module)				
Specification	Dust Filter		Opti	onal		
	Dimension		Refer to SVG	model table		
	Weight		Refer to SVG	model table		
Facility	Ambient Temperature		-10~	55°C		
Environmental Requirement	Relative Humidity		0~95% (No c	ondensation)		
Requirement	Altitude	≤ 1000 m (Rated capacity), 1000~3000 m (Derating 1% per 100 m)				





Special Features of Delta Power Quality Solution

High Adaptability

• Wider range of operating temperatures

Delta PQC series APF & SVG can normally work from -10~55°C, which is suitable for most applications

Withstands extreme electrical condition

Delta's PQC series APF & SVG can withstand severe harmonic distortion of voltage, they can work normally under conditions with THDu (total harmonic distortion of voltage) up to 15%

• Compatible with diesel generators

Simple and Flexible Application

- The Delta PQC series APF & SVG's modular structure makes it easy for installation, maintenance and capacity expansion.
- APF & SVG modules can be embedded in Delta's standard cabinets or a customized cabinets, making it possible to customize cabinets for special requirements.

Excellent Compensation Capability

• Delta's PQC series APF & SVG adopts 3-level inverter topology with 3pcs modular IGBT and up to 30 kHz switching frequency, which provide excellent power quality compensation accuracy, response speed and output ability.

High Reliability

- Module redundancy technology
- Intelligent air cooling technology
- Top brand electronic components
- Advanced production technology









Protect Your Critical Operations 24/7

The **PQC series APF** protects electrical equipment for a leading petrochemical company in Taiwan.



The **PQC series APF** protects the power distribution system of one of India's top three textile companies.



The **PQC series APF** boosts the power supply stability for a global automobile parts provider in India.



The **PQC series APF** protects the power distribution system from harmonics interference for the largest telecom company in India.




The **PQC series APF** protects the power distribution system for a public sports facility in Australia.













The **PQC series APF** protects the power distribution system from harmonics for Asia's largest chemical fiber company in China.



The **PQC series APF** protects the power distribution system for a top petrochemical company in China



The **PQC series APF** boosts power supply stability for public metro system in three different cities of China.



The **PQC series APF** protects the power distribution system from harmonics interference for the largest telecom company in China.



The **PQC series APF** protects the power distribution system for a public water supply company in South Korea.



The **PQC series APF** boosts the power supply stability for an electronic components & battery material company in South Korea.





Europe

Czech Republic

Delta Energy Systems T +420 272 019 330 E ups.czech.republic@deltaww.com

Finland

Delta Solutions (Finland) Oy T +358 9 84966 0 E ups.finland@deltaww.com

France

Delta Electronics (France) SAS T +33 5623 40930 E ups.france@deltaww.com

Germany

Delta Electronics (Germany) GmbH T +49 69 42002 0 E ups.germany@deltaww.com

The Netherlands - EMEA Headquarters Delta Electronics (Netherlands) BV T +31 (0) 20 800 39 00

E ups.netherlands@deltaww.com

Poland

Delta Electronics (Poland) Sp. z.o.o. T +48 22 335 26 00 E ups.poland@deltaww.com

Russia

Delta Energy Systems LLC T +7 495 644 3240 E ups.russia@deltaww.com

Slovak Republic

Delta Electronics (Slovakia) s.r.o. T +421 2 6541 1258 E ups.slovakia@deltaww.com

Switzerland

Delta Electronics (Switzerland) AG T +41 31 998 53 11 E ups.switzerland@deltaww.com

Spain

Delta Electronics Solutions (Spain) SLU. T +34 91223 7420 E ups.spain@deltaww.com

Turkey

Delta Greentech Electronic San. Ltd. T +90 216 499 9910 E ups.turkey@deltaww.com

United Kingdom

Delta Electronics (UK) Ltd. T +44 1442 219355 E ups.united.kingdom@deltaww.com

Middle-East & Africa

South Africa

Delta Energy Systems MEA (South Africa) T +27 12 663 2714 E ups.south.africa@deltaww.com

United Arab Emirates

Eltek MEA DMCC T +971 44 440 4966 E ups.middle.east@deltaww.com

Americas

Brazil

Delta Electronics Brasil Ltda. T +55 12 3932 2300 E ups.brazil@deltaww.com

The United States

Delta Electronics (Americas) Ltd. T +1 510 668 5100 E ups.na@deltaww.com

Asia Pacific

Australia

Delta Electronics (Australia) Pty Ltd. T +61 2 9479 4200 / +61 3 9543 3720 E ups.australia@deltaww.com

China

Delta GreenTech (China) Co., Ltd. T +86 21 5863 5678 / +86 21 5863 9595 E ups.china@deltaww.com

India

Delta Electronics India Pvt Ltd. T +91 124 4874 900 E ups.india@deltaww.com

Indonesia

E ups.indonesia@deltaww.com

South Korea

Delta Electronics (Korea), Inc. T +82 2 515 5303 E ups.south.korea@deltaww.com

Malaysia

E ups.malaysia@deltaww.com

Philippines

E ups.philippines@deltaww.com

Singapore

Delta Energy Systems (Singapore) Pte Ltd. T +65 6747 5155 E ups.singapore@deltaww.com

Taiwan

Delta Electronics Inc. T +886 6 505 6565 E ups.taiwan@deltaww.com

Thailand

Delta Electronics (Thailand) Public Co., Ltd. T +662 709 2800 E ups.thailand@deltaww.com

Vietnam

Delta Electronics (Vietnam) Ltd. T +84 (0) 966 53 22 66 E ups.vietnam@deltaww.com





